Blickle

L-RD 202R-FI-FA-FS

Pressed steel swivel caster, medium duty design, with top plate fitting, with brake system 'stop-fix', and steel foot guard, wheel with "Blickle Comfort" two-component solid rubber tires, with pressed steel rim, with steel thread guard

EAN 4047526394066 ID 938458 Customs tariff number 87169090



rig: L series

- pressed steel, zinc-plated, blue-passivated, Cr6-free
- · double ball bearing in the swivel head
- strong central kingpin (from wheel Ø 150 mm)
- · swivel head seal
- minimum swivel head play and smooth rolling characteristic and increased service life due to the special dynamic Blickle riveting process

Wheel: RD series

- tire: two-component solid rubber "Blickle Comfort", hardness 65 Shore A, color black
- rim: pressed steel, strong rim structure with tubular steel hub, bolted or pressed, zinc-plated, blue-passivated, Cr6-free

Other features:

- chemical resistance to many aggressive substances, except oils
- operating temperature: -25 °C to +80 °C, reduced load capacity over +60 °C

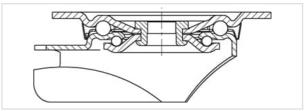
Technical data:

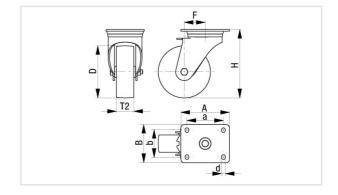
Wheel Ø (D)	0	200 mm
Wheel width	.O.	50 mm
Load capacity at 4 km/h	끕	350 kg
Load capacity (static)	පි	875 kg
Bearing type	•	roller bearing
Total height (H)	Q	235 mm
Plate size		140 x 110 mm
Bolt hole spacing	ä	105 x 75–80 mm
Bolt hole Ø	4	11 mm
Offset (F)	ð	63 mm
Temperature resistance min		-25 °C
Temperature resistance max		70 °C
Tread and tire hardness		65 Shore A
Unit weight	8	4.6 kg
Non-marking		×
Non-staining		×
Antistatic	4	×
Electrically conductive	4	×
Corrosion-resistant		×
Heat-resistant	Æ	×
Tread hydrolysis-resistant		×
Suitable for autoclaves		×












19.05.2024 | www.blickle.us 1/2

Product references







19.05.2024 | www.blickle.us 2/2