Blickle

LO-ALTH 200K-CO-RI4

Heavy duty welded steel swivel caster, with directional lock, heavy duty wheel with Blickle Extrathane® polyurethane tread, with aluminum wheel center, with extra crowned running tread

EAN 4047526378400 ID 890661 Customs tariff number 87169090



rig: LO series

- solid welded steel construction, zinc-plated, blue-passivated, Cr6-free
- · double ball bearing in the swivel head
- four specially-shaped, hardened bearing seats for additional strength
- · bolted and secured welded central kingpin, extremely strong
- · swivel head seal with labyrinth design
- · grease nipple

Wheel: ALTH series

- tread: high-quality polyurethane elastomer Blickle Extrathane®, hardness 92 Shore A, color light brown, non-marking, non-staining
- wheel center: die-cast aluminium, color silver gray

Other features:

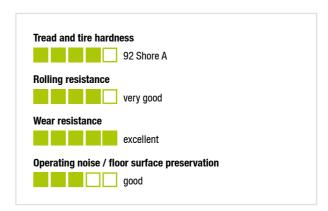
- high chemical resistance to many aggressive substances
- operating temperature: -5 °F to +160 °F, temporarily up to +195 °F, reduced load capacity over +105 °F

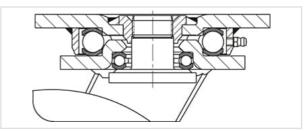
Technical data:

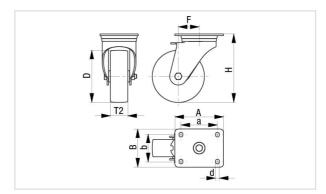
Wheel Ø (D)	0	200 mm
Wheel width	, 0,	50 mm
Load capacity at 4 km/h	ä	800 kg
Load capacity (static)	ß	2,000 kg
Bearing type	•	ball bearing
Total height (H)	Q	245 mm
Plate size		140 x 110 mm
Bolt hole spacing	Ċ.	105 x 75–80 mm
Bolt hole Ø	4	11 mm
Offset (F)	3	60 mm
Temperature resistance min		-20 °C
Temperature resistance max		70 °C
Tread and tire hardness		92 Shore A
Unit weight	適	4.9 kg
Non-marking		✓
Non-staining		✓
Antistatic	7	×
Electrically conductive	(4)	×
Corrosion-resistant		×
Heat-resistant	F	×
Tread hydrolysis-resistant		×
Suitable for autoclaves		×











19.05.2024 | www.blickle.us

Product references







19.05.2024 | www.blickle.us 2/2