Product Data Sheet

LO-SE 250K-ST

Heavy duty welded steel swivel caster, with brake system 'stop-top', heavy duty wheel, with 'Blickle EasyRoll' elastic solid rubber tires, with steel wheel center

EAN 4047526051198 ID 51193 Customs tariff number 87169090

Made in Germany

rig: LO series

- solid welded steel construction, zinc-plated, blue-passivated, Cr6-free
- · double ball bearing in the swivel head
- four specially-shaped, hardened bearing seats for additional strength
- · bolted and secured welded central kingpin, extremely strong
- swivel head seal with labyrinth design
- grease nipple

Wheel: SE series

- tire: high-quality elastic solid rubber "Blickle EasyRoll" in smooth rolling quality, hardness 65 Shore A, color black
- wheel center: thick-walled pressed steel, with tubular steel hub, lacquered, color anthracite

Other features:

- chemical resistance to many aggressive substances, except oils
- operating temperature: -5 °F to +175 °F, temporarily up to +210 °F, reduced load capacity over +140 °F


Technical data:

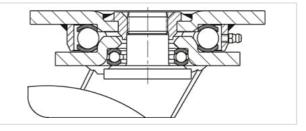
Wheel Ø (D)	Q	250 mm
Wheel width	,D,	63 mm
Load capacity at 4 km/h	රි	850 kg
Load capacity (static)	පි	2,125 kg
Bearing type	۲	ball bearing
Total height (H)	Q	295 mm
Plate size		140 x 110 mm
Bolt hole spacing	Ľ.	105 x 75–80 mm
Bolt hole Ø	쎽	11 mm
Offset (F)	ð	70 mm
Temperature resistance min		-20 °C
Temperature resistance max		0° 08
Tread and tire hardness		65 Shore A
Unit weight	ඕ	7.4 kg
Non-marking		×
Non-staining		×
Antistatic	(†)	×
Electrically conductive	(†)	×
Corrosion-resistant		×
Heat-resistant	ł	×
Tread hydrolysis-resistant		×
Suitable for autoclaves		×

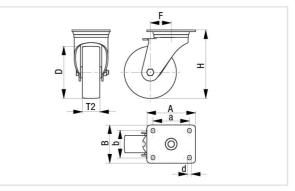












Product references

